RESIDENCE AA NORTH FLOORS 03-07


3 BEDROOMS 3 BATHROOMS

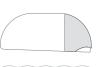
1 POWDER ROOM
INTERIOR AREA:

EXTERIOR AREA: 628-681 SQ FT / 58.34-63.27 SQ M

3,124 SQ FT / 290.22 SQ M

TOTAL AREA: 3,590-3,805 SQ FT / 333.52-353.5 SQ M





NORTH ▶

BISCAYNE BAY





RESIDENCE AA SOUTH FLOORS 03-07


3 BEDROOMS

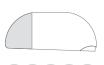
3 BATHROOMS 1 POWDER ROOM

INTERIOR AREA: 3,124 SQ FT / 290.23 SQ M

EXTERIOR AREA: 397 SQ FT / 36.88 SQ M

TOTAL AREA: 3,521 SQ FT / 327.11 SQ M





NORTH ▶

BISCAYNE BAY










RESIDENCE B1 EAST-NORTH FLOORS 03-07

1 BEDROOM + DEN 2 BATHROOM 1 POWDER ROOM

INTERIOR AREA: 1,952 SQ FT / 181.35 SQ M

EXTERIOR AREA: 425 SQ FT / 39.5 SQ M

TOTAL AREA: 2,377 SQ FT / 220.83 SQ M

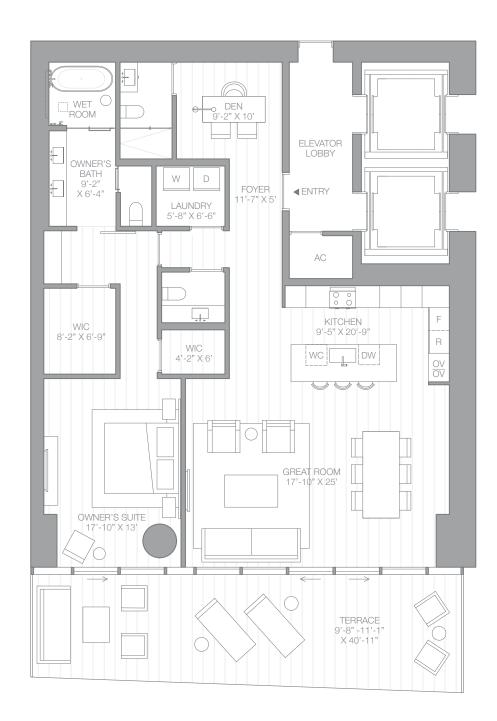




NORTH ▶

BISCAYNE BAY

*Floor plan not to scale.








RESIDENCE B1 EAST-SOUTH FLOORS 03-07

1 BEDROOM + DEN 2 BATHROOM 1 POWDER ROOM

INTERIOR AREA: 1,952 SQ FT / 181.35 SQ M

EXTERIOR AREA: 367 SQ FT / 34.10 SQ M

TOTAL AREA: 2,319 SQ FT / 215.44 SQ M

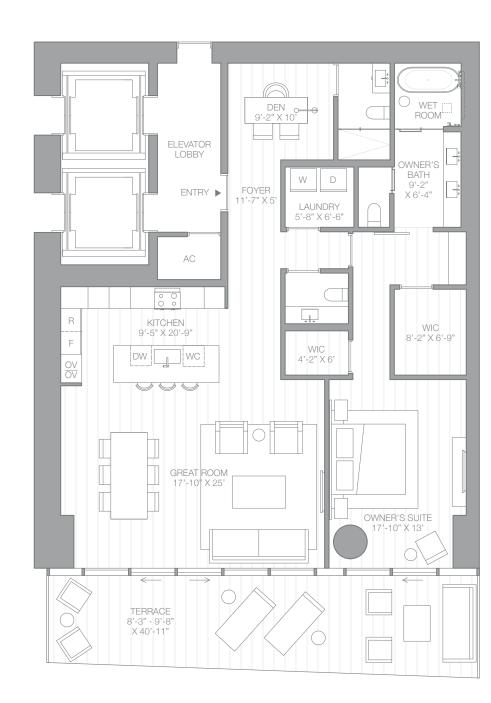




NORTH ▶

BISCAYNE BAY

*Floor plan not to scale.






RESIDENCE A NORTH FLOORS 10-39

3 BEDROOMS 3 BATHROOMS 1 POWDER ROOM

INTERIOR AREA: 2,745 SQ FT / 255.02 SQ M

EXTERIOR AREA: 301-407 SQ FT / 27.96-37.81 SQ M

TOTAL AREA: 3,046-3,152 SQ FT / 282.98-292.83 SQ M





NORTH ▶

BISCAYNE BAY








RESIDENCE A SOUTH FLOORS 10-39

3 BEDROOMS 3 BATHROOMS 1 POWDER ROOM

INTERIOR AREA: 2,745 SQ FT / 255.02 SQ M

EXTERIOR AREA: 280 SQ FT / 26.01 SQ M

TOTAL AREA: 3,025 SQ FT / 281.03 SQ M





NORTH ▶

BISCAYNE BAY










RESIDENCE B2 EAST-NORTH FLOORS 10-39

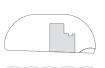
2 BEDROOMS + DEN 2 BATHROOMS 1 POWDER ROOM

INTERIOR AREA: 2,331 SQ FT / 216.56 SQ M

EXTERIOR AREA: 590 SQ FT / 54.81 SQ M

TOTAL AREA: 2,921 SQ FT / 271.37 SQ M





NORTH ▶

BISCAYNE BAY

*Floor plan not to scale.








RESIDENCE B2 EAST-SOUTH FLOORS 10-39

2 BEDROOMS + DEN 2 BATHROOMS 1 POWDER ROOM

INTERIOR AREA: 2,331 SQ FT / 216.56 SQ M

EXTERIOR AREA: 484 SQ FT / 44.97 SQ M

TOTAL AREA: 2,815 SQ FT / 261.53 SQ M





NORTH ▶

BISCAYNE BAY



SKY RESIDENCE

RESIDENCE AAA NORTH FLOORS 40-53


3 BEDROOMS 3 BATHROOMS

1 POWDER ROOM

INTERIOR AREA: 3,108 SQ FT / 288.74 SQ M

EXTERIOR AREA: 502-653 SQ FT / 46.64-60.67 SQ M

TOTAL AREA: 3,610-3,761 SQ FT / 335.38-349.41 SQ M





BISCAYNE BAY

*Floor plan not to scale.







SKY RESIDENCE




RESIDENCE C EAST FLOORS 40-53

2 BEDROOMS + STUDY 3 BATHROOMS 1 POWDER ROOM

INTERIOR AREA: 3,105 SQ FT / 288.46 SQ M

EXTERIOR AREA: 571 SQ FT / 53.05 SQ M

TOTAL AREA: 3,676 SQ FT / 341.51 SQ M





NORTH ▶

BISCAYNE BAY





SKY RESIDENCE

EDITO RESIDENCES MIAMI EDGEWATER

RESIDENCE D SOUTH FLOORS 40-53

4 BEDROOMS


4 BATHROOMS

1 POWDER ROOM

INTERIOR AREA: 3,815 SQ FT / 354.43 SQ M

EXTERIOR AREA: 619 SQ FT / 57.51 SQ M

TOTAL AREA: 4,434 SQ FT / 411.93 SQ M





NORTH ▶

BISCAYNE BAY



