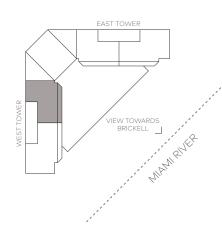


VIEW TOWARDS BRICKELL


UNIT B3 3 bedroom 3.5 bathroom

3,027ft² / 281m² 767ft² / 71m² Interior: Terrace: Total: 3,794ft² / 352m²



- Private elevator landings
- 10-to-12-foot-plus ceilings
- Expansive bay, river and city skyline views
- 12-foot deep glass enclosed outdoor living
- · Open layouts with floor-to-ceiling glass
- · Honed stone flooring throughout
- Full slab stone finished Spa bathrooms with Dornbracht and TOTO fixtures
- · Walk-in rain showers and free-floating bathtubs

- Dressing rooms with European finishes
- European kitchen cabinetry with stone countertops
- · Top-of-the-line Miele and Gaggenau appliances
- Vertically vented exhausts
- · Pre-wired for smart technology, designer illumination and A/V
- · Custom heavy gauge doors and hardware
- · Designated Art Wall with task lighting
- Multi-zone climate control integrated with smart-home technology



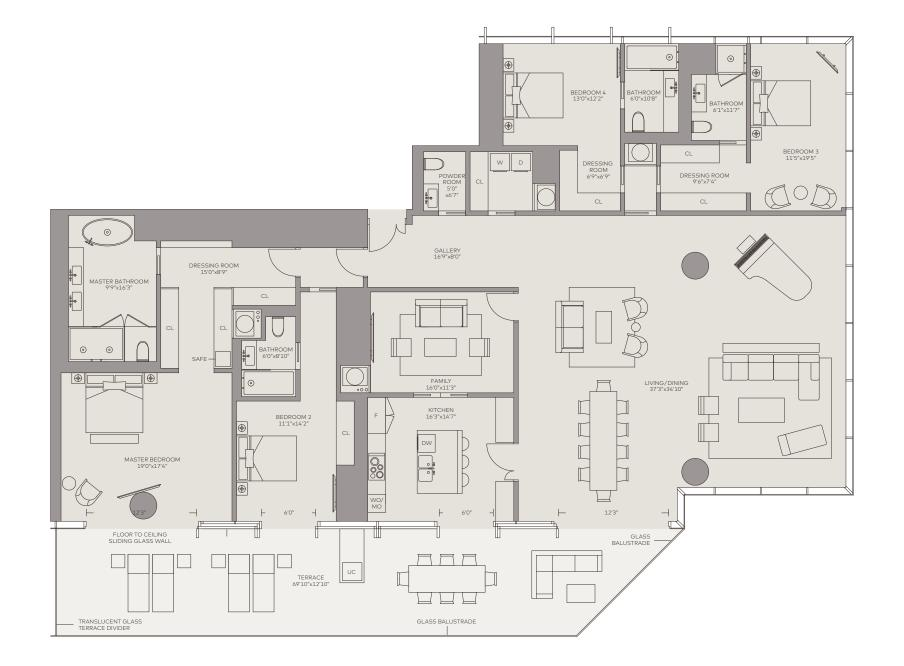










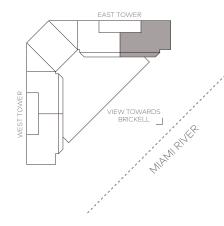


VIEW TOWARDS
BISCAYNE BAY

VIEW TOWARDS BRICKELL

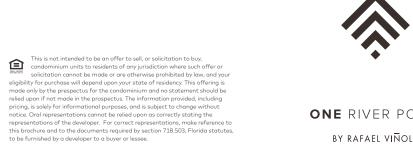
UNIT B2 4 bedroom 4.5 bathroom

Interior: 3,776ft² / 351m² 767ft² / 71m² Terrace: Total: 4,543ft² / 422m²



- Private elevator landings
- 10-to-12-foot-plus ceilings
- Expansive bay, river and city skyline views
- 12-foot deep glass enclosed outdoor living
- · Open layouts with floor-to-ceiling glass
- · Honed stone flooring throughout
- Full slab stone finished Spa bathrooms with Dornbracht and TOTO fixtures
- · Walk-in rain showers and free-floating bathtubs

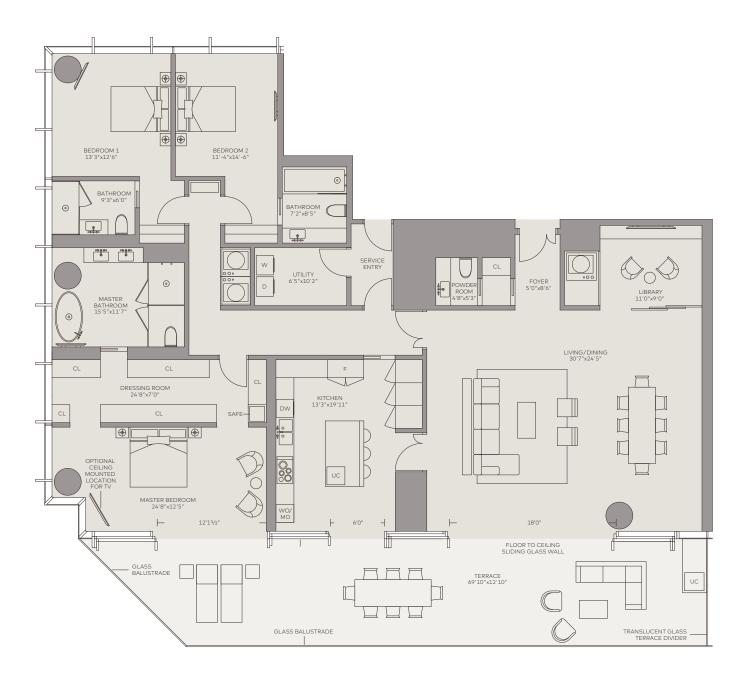
- Dressing rooms with European finishes
- European kitchen cabinetry with stone countertops
- · Top-of-the-line Miele and Gaggenau appliances
- Vertically vented exhausts
- · Pre-wired for smart technology, designer illumination and A/V
- · Custom heavy gauge doors and hardware
- · Designated Art Wall with task lighting
- · Multi-zone climate control integrated with smart-home technology







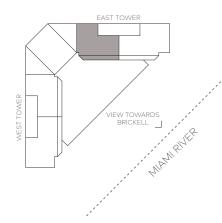




VIEW TOWARDS BRICKELL

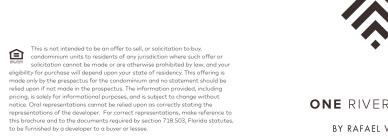
UNIT B1 3 bedroom 3.5 bathroom

Interior: 3,027ft² / 281m² 767ft² / 71m² Terrace: Total: 3,794ft² / 352m²



- Private elevator landings
- 10-to-12-foot-plus ceilings
- Expansive bay, river and city skyline views
- 12-foot deep glass enclosed outdoor living
- · Open layouts with floor-to-ceiling glass
- · Honed stone flooring throughout
- Full slab stone finished Spa bathrooms with Dornbracht and TOTO fixtures
- · Walk-in rain showers and free-floating bathtubs

- Dressing rooms with European finishes
- European kitchen cabinetry with stone countertops
- · Top-of-the-line Miele and Gaggenau appliances
- Vertically vented exhausts
- · Pre-wired for smart technology, designer illumination and A/V
- · Custom heavy gauge doors and hardware
- · Designated Art Wall with task lighting
- · Multi-zone climate control integrated with smart-home technology

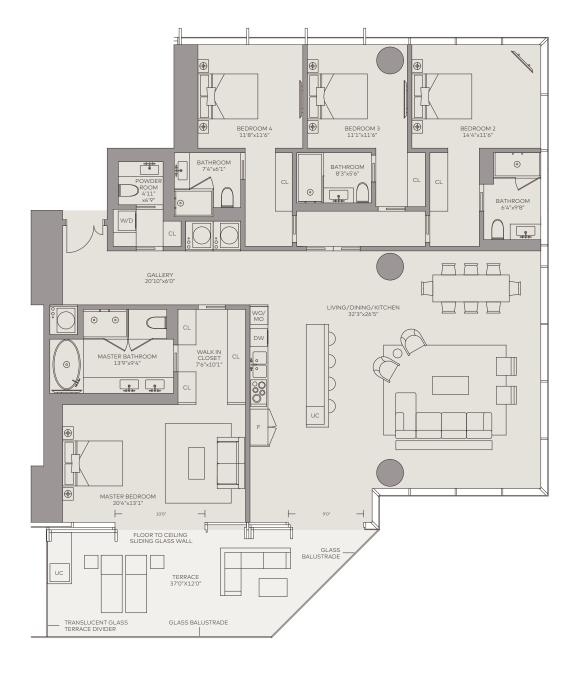










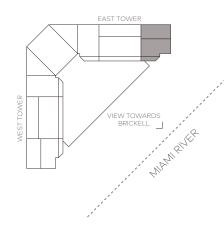


VIEW TOWARDS BISCAYNE BAY

VIEW TOWARDS BRICKELL

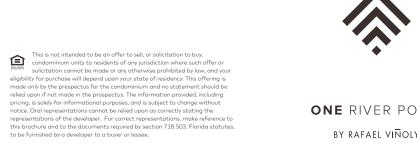
UNIT C1 4 bedroom 4.5 bathroom

2,709ft² / 252m² Interior: 372ft² / 35m² Terrace: Total: 3,081ft² / 287m²



- Private elevator landings
- 10-to-12-foot-plus ceilings
- Expansive bay, river and city skyline views
- 12-foot deep glass enclosed outdoor living
- · Open layouts with floor-to-ceiling glass
- · Honed stone flooring throughout
- Full slab stone finished Spa bathrooms with Dornbracht and TOTO fixtures
- · Walk-in rain showers and free-floating bathtubs

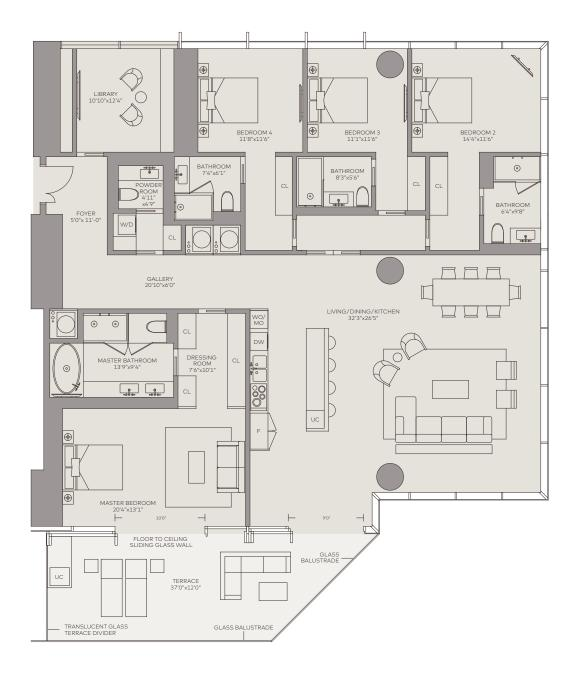
- Dressing rooms with European finishes
- European kitchen cabinetry with stone countertops
- · Top-of-the-line Miele and Gaggenau appliances
- Vertically vented exhausts
- · Pre-wired for smart technology, designer illumination and A/V
- · Custom heavy gauge doors and hardware
- · Designated Art Wall with task lighting
- Multi-zone climate control integrated with smart-home technology









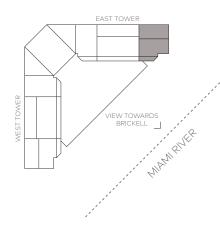


VIEW TOWARDS BISCAYNE BAY

VIEW TOWARDS BRICKELL

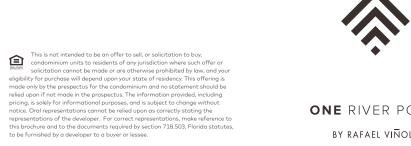
UNIT C1A 4 bedroom 4.5 bathroom

2,947ft² / 274m² Interior: 372ft² / 35m² Terrace: Total: 3,319ft² / 309m²



- Private elevator landings
- 10-to-12-foot-plus ceilings
- Expansive bay, river and city skyline views
- 12-foot deep glass enclosed outdoor living
- · Open layouts with floor-to-ceiling glass
- · Honed stone flooring throughout
- Full slab stone finished Spa bathrooms with Dornbracht and TOTO fixtures
- · Walk-in rain showers and free-floating bathtubs

- Dressing rooms with European finishes
- European kitchen cabinetry with stone countertops
- · Top-of-the-line Miele and Gaggenau appliances
- Vertically vented exhausts
- · Pre-wired for smart technology, designer illumination and A/V
- · Custom heavy gauge doors and hardware
- · Designated Art Wall with task lighting
- · Multi-zone climate control integrated with smart-home technology

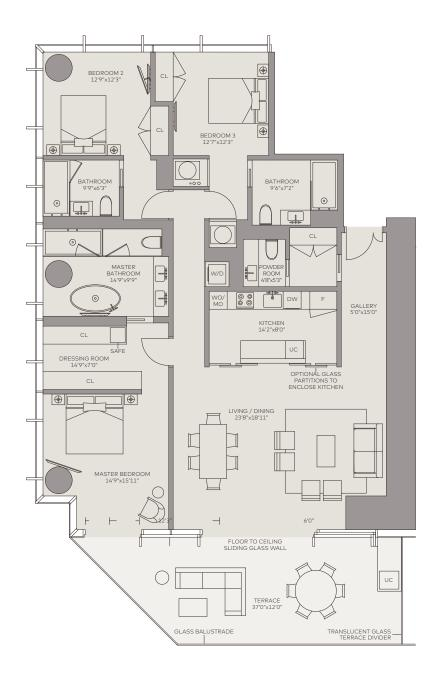








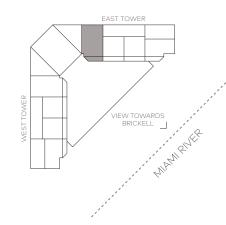




VIEW TOWARDS BRICKELL

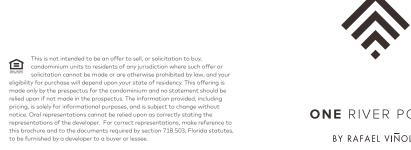
UNIT D1 3 bedroom 3.5 bathroom

Interior: 1,917ft² / 178m² 372ft² / 35m² Terrace: Total: 2,289ft² / 213m²



- Private elevator landings
- 10-to-12-foot-plus ceilings
- Expansive bay, river and city skyline views
- 12-foot deep glass enclosed outdoor living
- · Open layouts with floor-to-ceiling glass
- · Honed stone flooring throughout
- Full slab stone finished Spa bathrooms with Dornbracht and TOTO fixtures
- · Walk-in rain showers and free-floating bathtubs

- Dressing rooms with European finishes
- European kitchen cabinetry with stone countertops
- · Top-of-the-line Miele and Gaggenau appliances
- Vertically vented exhausts
- · Pre-wired for smart technology, designer illumination and A/V
- · Custom heavy gauge doors and hardware
- · Designated Art Wall with task lighting
- Multi-zone climate control integrated with smart-home technology

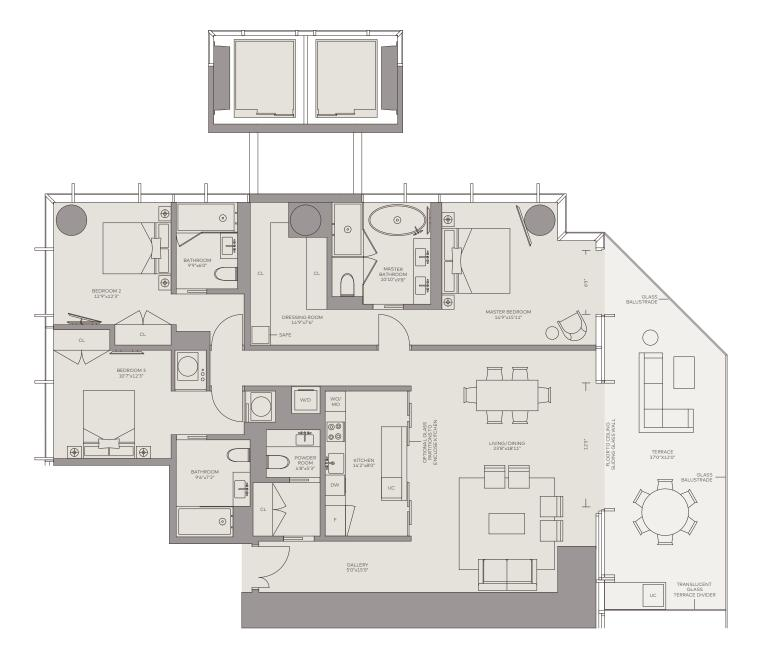










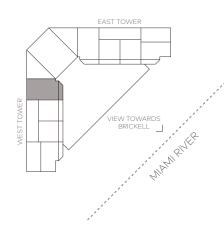


VIEW TOWARDS BISCAYNE BAY

VIEW TOWARDS BRICKELL


UNIT D2 3 bedroom 3.5 bathroom

1,917ft² / 178m² 372ft² / 35m² Interior: Terrace: Total: 2,289ft² / 213m²



- Private elevator landings
- 10-to-12-foot-plus ceilings
- Expansive bay, river and city skyline views
- 12-foot deep glass enclosed outdoor living
- · Open layouts with floor-to-ceiling glass
- · Honed stone flooring throughout
- Full slab stone finished Spa bathrooms with Dornbracht and TOTO fixtures
- · Walk-in rain showers and free-floating bathtubs

- Dressing rooms with European finishes
- European kitchen cabinetry with stone countertops
- · Top-of-the-line Miele and Gaggenau appliances
- Vertically vented exhausts
- · Pre-wired for smart technology, designer illumination and A/V
- · Custom heavy gauge doors and hardware
- · Designated Art Wall with task lighting
- Multi-zone climate control integrated with smart-home technology







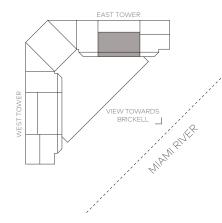




VIEW TOWARDS BRICKELL

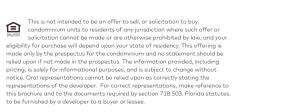
UNIT E1 2 bedrooms 3 bathrooms

2,012ft² / 187m² Interior: 790ft² / 73m² Terrace: Total: 2,802ft² / 260m²



- Private elevator landings
- 10-to-12-foot-plus ceilings
- Expansive bay, river and city skyline views
- 12-foot deep glass enclosed outdoor living
- · Open layouts with floor-to-ceiling glass
- Honed stone flooring throughout
- Full slab stone finished Spa bathrooms with Dornbracht and TOTO fixtures
- · Walk-in rain showers and free-floating bathtubs

- Dressing rooms with European finishes
- European kitchen cabinetry with stone countertops
- · Top-of-the-line Miele and Gaggenau appliances
- Vertically vented exhausts
- Pre-wired for smart technology, designer illumination and A/V
- · Custom heavy gauge doors and hardware
- · Designated Art Wall with task lighting
- · Multi-zone climate control integrated with smart-home technology

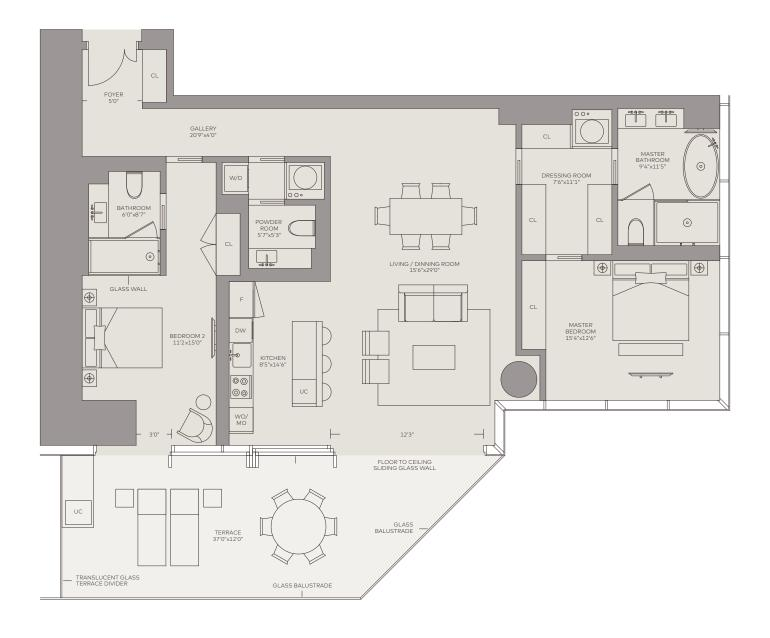










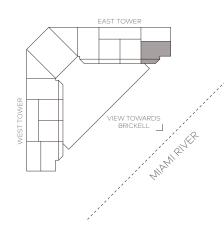


VIEW TOWARDS BISCAYNE BAY

VIEW TOWARDS BRICKELL


UNIT E2 2 bedrooms 2.5 bathrooms

1,543ft² / 143m² Interior: 372ft² / 35m² Terrace: Total: 1,915ft² / 178m²



- Private elevator landings
- 10-to-12-foot-plus ceilings
- Expansive bay, river and city skyline views
- 12-foot deep glass enclosed outdoor living
- · Open layouts with floor-to-ceiling glass
- · Honed stone flooring throughout
- Full slab stone finished Spa bathrooms with Dornbracht and TOTO fixtures
- · Walk-in rain showers and free-floating bathtubs

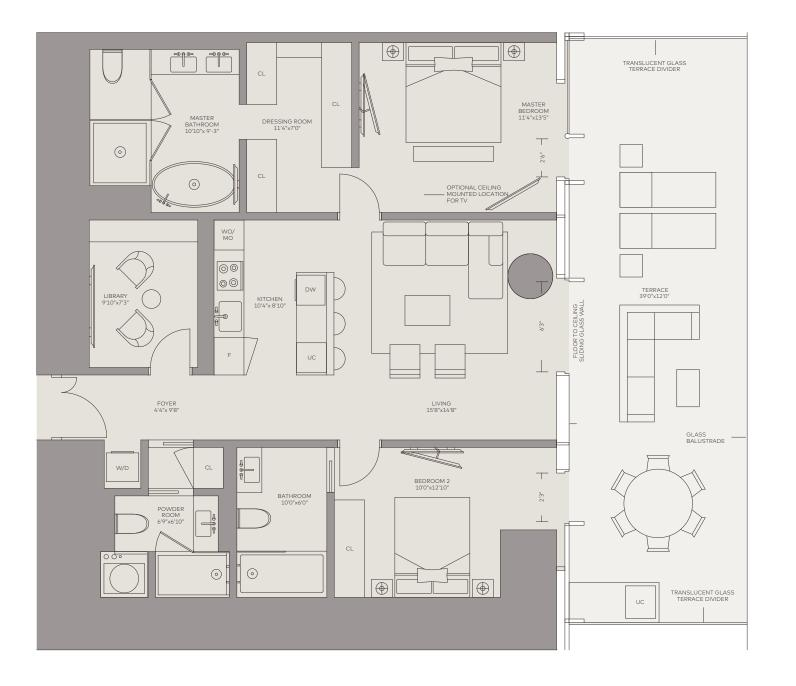
- Dressing rooms with European finishes
- European kitchen cabinetry with stone countertops
- · Top-of-the-line Miele and Gaggenau appliances
- Vertically vented exhausts
- · Pre-wired for smart technology, designer illumination and A/V
- · Custom heavy gauge doors and hardware
- · Designated Art Wall with task lighting
- Multi-zone climate control integrated with smart-home technology









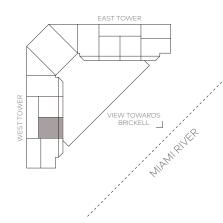


VIEW TOWARDS BISCAYNE BAY

VIEW TOWARDS BRICKELL

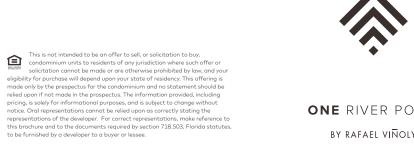
UNIT E3 2 bedrooms 2.5 bathrooms

1,201ft² / 112m² Interior: 468ft² / 43m² Terrace: Total: 1,669ft² / 155m²



- · Private elevator landings
- 10-to-12-foot-plus ceilings
- Expansive bay, river and city skyline views
- 12-foot deep glass enclosed outdoor living
- · Open layouts with floor-to-ceiling glass
- · Honed stone flooring throughout
- Full slab stone finished Spa bathrooms with Dornbracht and TOTO fixtures
- · Walk-in rain showers and free-floating bathtubs

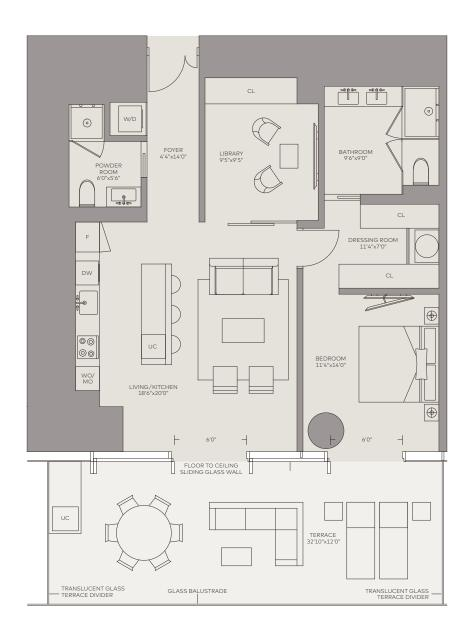
- Dressing rooms with European finishes
- European kitchen cabinetry with stone countertops
- · Top-of-the-line Miele and Gaggenau appliances
- Vertically vented exhausts
- · Pre-wired for smart technology, designer illumination and A/V
- · Custom heavy gauge doors and hardware
- · Designated Art Wall with task lighting
- Multi-zone climate control integrated with smart-home technology







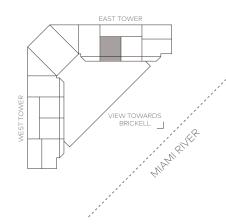




VIEW TOWARDS BRICKELL


UNIT F1 1 bedroom 1.5 bathroom

1,008ft² / 94m² Interior: 395ft² / 37m² Terrace: Total: 1,403ft² / 131m²



- Private elevator landings
- 10-to-12-foot-plus ceilings
- Expansive bay, river and city skyline views
- 12-foot deep glass enclosed outdoor living
- · Open layouts with floor-to-ceiling glass
- · Honed stone flooring throughout
- Full slab stone finished Spa bathrooms with Dornbracht and TOTO fixtures
- · Walk-in rain showers and free-floating bathtubs

- Dressing rooms with European finishes
- European kitchen cabinetry with stone countertops
- · Top-of-the-line Miele and Gaggenau appliances
- Vertically vented exhausts
- Pre-wired for smart technology, designer illumination and A/V
- · Custom heavy gauge doors and hardware
- · Designated Art Wall with task lighting
- Multi-zone climate control integrated with smart-home technology

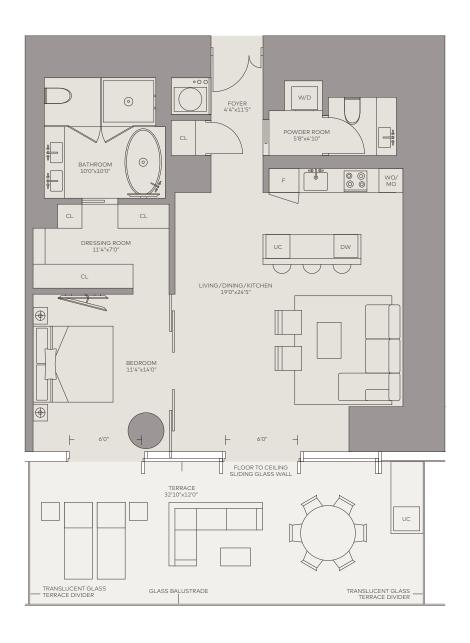








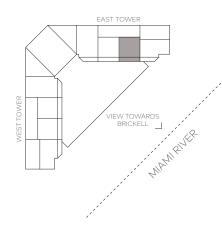




VIEW TOWARDS BRICKELL


UNIT F2 1 bedroom 1.5 bathroom

1,008ft² / 94m² Interior: Terrace: 395ft² / 37m² Total: 1,403ft² / 131m²



- Private elevator landings
- 10-to-12-foot-plus ceilings
- Expansive bay, river and city skyline views
- 12-foot deep glass enclosed outdoor living
- · Open layouts with floor-to-ceiling glass
- Honed stone flooring throughout
- Full slab stone finished Spa bathrooms with Dornbracht and TOTO fixtures
- · Walk-in rain showers and free-floating bathtubs

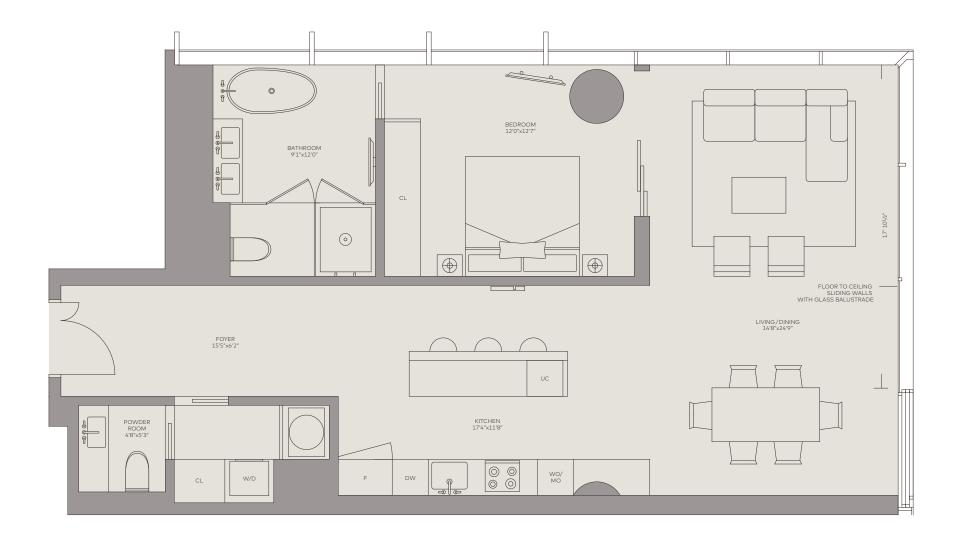
- Dressing rooms with European finishes
- European kitchen cabinetry with stone countertops
- · Top-of-the-line Miele and Gaggenau appliances
- Vertically vented exhausts
- Pre-wired for smart technology, designer illumination and A/V
- · Custom heavy gauge doors and hardware
- · Designated Art Wall with task lighting
- Multi-zone climate control integrated with smart-home technology









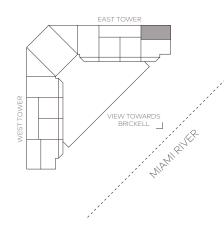


VIEW TOWARDS BISCAYNE BAY

VIEW TOWARDS BRICKELL


UNIT F3 1 bedroom 1.5 bathroom

1,115ft² / 104m² Total:



- Private elevator landings
- 10-to-12-foot-plus ceilings
- Expansive bay, river and city skyline views
- 12-foot deep glass enclosed outdoor living
- · Open layouts with floor-to-ceiling glass
- · Honed stone flooring throughout
- Full slab stone finished Spa bathrooms with Dornbracht and TOTO fixtures
- · Walk-in rain showers and free-floating bathtubs

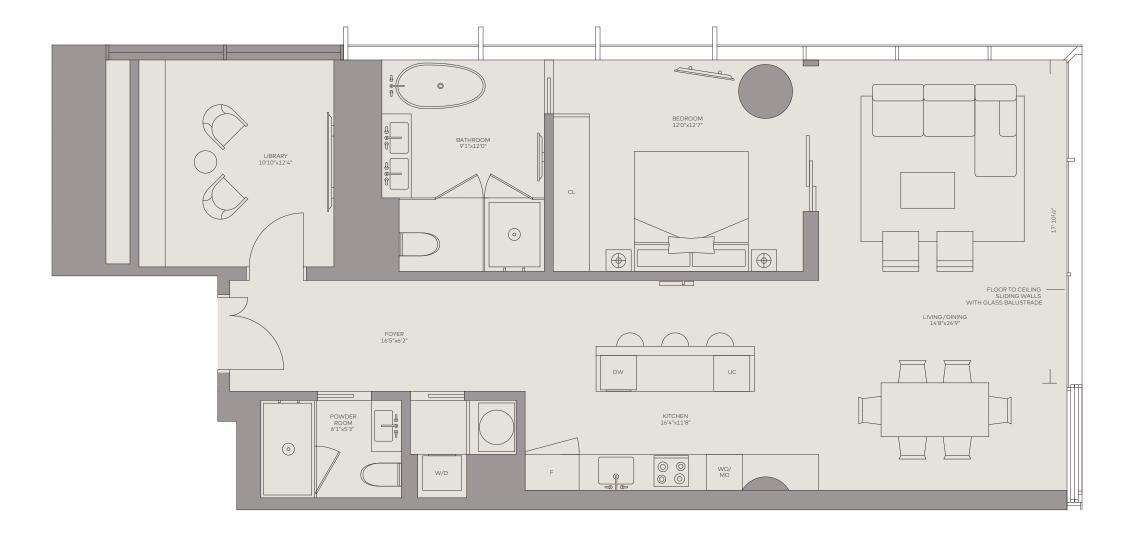
- Dressing rooms with European finishes
- European kitchen cabinetry with stone countertops
- · Top-of-the-line Miele and Gaggenau appliances
- Vertically vented exhausts
- · Pre-wired for smart technology, designer illumination and A/V
- · Custom heavy gauge doors and hardware
- · Designated Art Wall with task lighting
- Multi-zone climate control integrated with smart-home technology









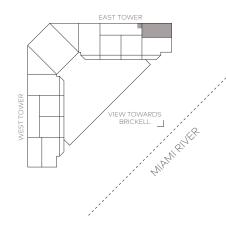


VIEW TOWARDS BISCAYNE BAY

VIEW TOWARDS BRICKELL

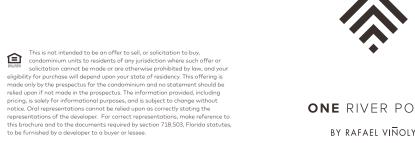
UNIT F3 A 1 bedroom 1.5 bathroom

1,279ft² / 119m² Total:



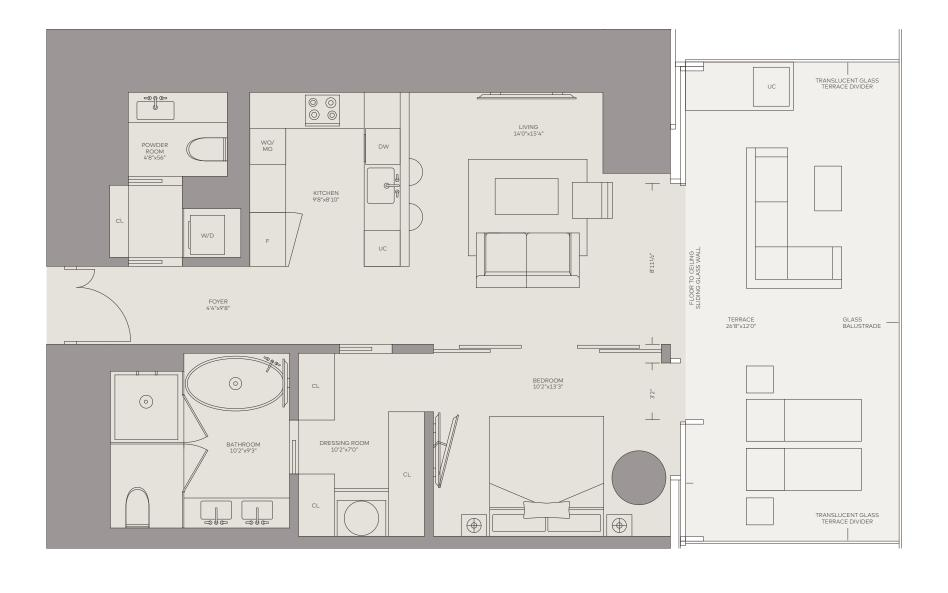
- Private elevator landings
- 10-to-12-foot-plus ceilings
- Expansive bay, river and city skyline views
- 12-foot deep glass enclosed outdoor living
- · Open layouts with floor-to-ceiling glass
- · Honed stone flooring throughout
- Full slab stone finished Spa bathrooms with Dornbracht and TOTO fixtures
- · Walk-in rain showers and free-floating bathtubs

- Dressing rooms with European finishes
- European kitchen cabinetry with stone countertops
- · Top-of-the-line Miele and Gaggenau appliances
- Vertically vented exhausts
- · Pre-wired for smart technology, designer illumination and A/V
- · Custom heavy gauge doors and hardware
- · Designated Art Wall with task lighting
- Multi-zone climate control integrated with smart-home technology







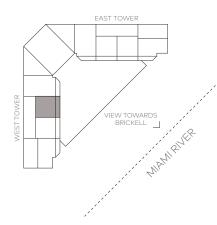


VIEW TOWARDS BISCAYNE BAY

VIEW TOWARDS BRICKELL

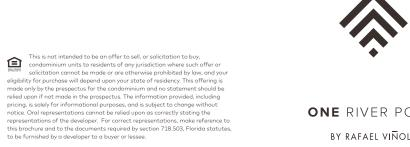
UNIT F4 1 bedroom 1.5 bathroom

804ft² / 75m² Interior: Terrace: 320ft² / 30m² Total: 1,124ft² / 104m²



- Private elevator landings
- 10-to-12-foot-plus ceilings
- Expansive bay, river and city skyline views
- 12-foot deep glass enclosed outdoor living
- · Open layouts with floor-to-ceiling glass
- · Honed stone flooring throughout
- Full slab stone finished Spa bathrooms with Dornbracht and TOTO fixtures
- · Walk-in rain showers and free-floating bathtubs

- Dressing rooms with European finishes
- European kitchen cabinetry with stone countertops
- · Top-of-the-line Miele and Gaggenau appliances
- Vertically vented exhausts
- · Pre-wired for smart technology, designer illumination and A/V
- · Custom heavy gauge doors and hardware
- · Designated Art Wall with task lighting
- Multi-zone climate control integrated with smart-home technology







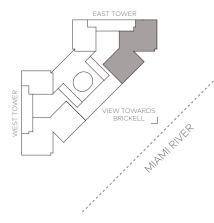




UNIT A2 4 bedrooms 5 bathrooms

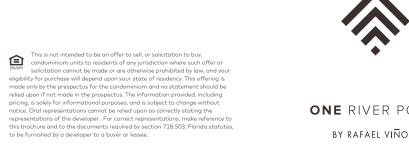
5,000ft² / 464m² Interior: 435ft² / 40m² Terrace: 5,435ft² / 505m² Total:

BRICKELL



- Private elevator landings
- 10-to-12-foot-plus ceilings
- Expansive bay, river and city skyline views
- 12-foot deep glass enclosed outdoor living
- · Open layouts with floor-to-ceiling glass
- · Honed stone flooring throughout
- Full slab stone finished Spa bathrooms with Dornbracht and TOTO fixtures
- · Walk-in rain showers and free-floating bathtubs

- Dressing rooms with European finishes
- European kitchen cabinetry with stone countertops
- · Top-of-the-line Miele and Gaggenau appliances
- Vertically vented exhausts
- · Pre-wired for smart technology, designer illumination and A/V
- · Custom heavy gauge doors and hardware
- · Designated Art Wall with task lighting
- Multi-zone climate control integrated with smart-home technology







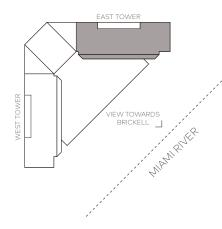


PENTHOUSE



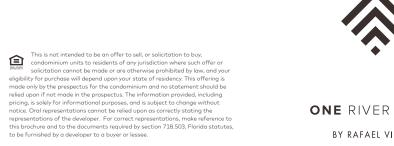
UNIT A3 5 bedrooms 6 bathrooms

6,820ft² / 634m² Interior: 2,299ft² / 214m² Terrace: 9,119ft² / 848m² Total:



- · Private elevator landings
- 10-to-12-foot-plus ceilings
- Expansive bay, river and city skyline views
- 12-foot deep glass enclosed outdoor living
- · Open layouts with floor-to-ceiling glass
- · Honed stone flooring throughout
- Full slab stone finished Spa bathrooms with Dornbracht and TOTO fixtures
- · Walk-in rain showers and free-floating bathtubs

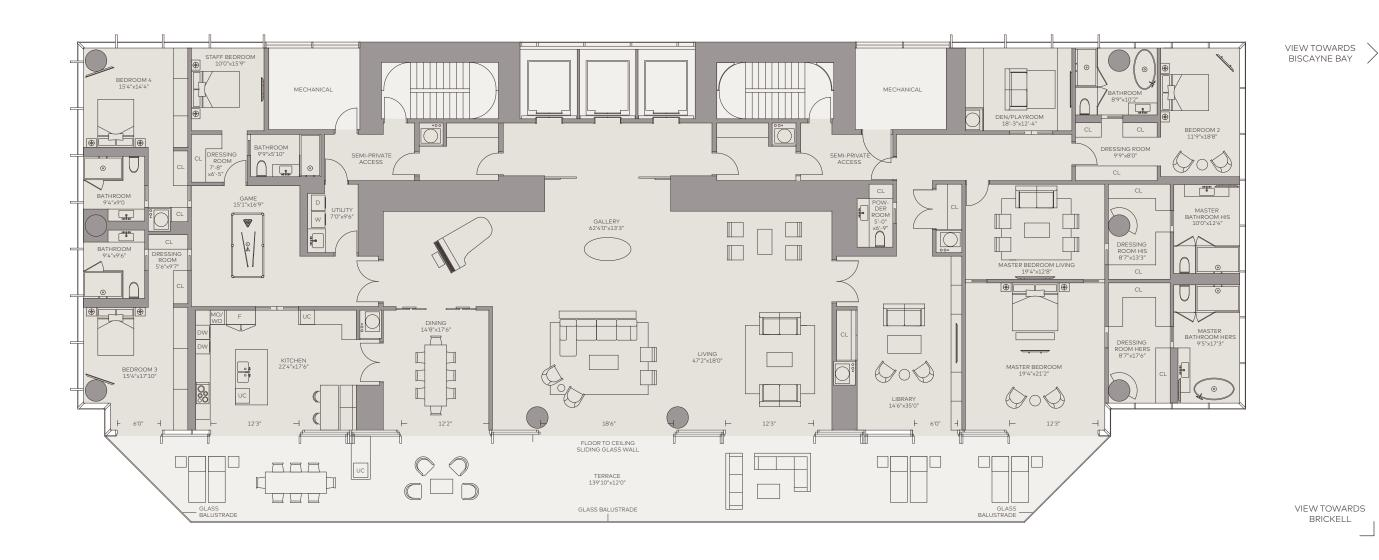
- Dressing rooms with European finishes
- European kitchen cabinetry with stone countertops
- · Top-of-the-line Miele and Gaggenau appliances
- Vertically vented exhausts
- · Pre-wired for smart technology, designer illumination and A/V
- · Custom heavy gauge doors and hardware
- · Designated Art Wall with task lighting
- · Multi-zone climate control integrated with smart-home technology





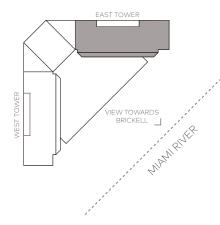


PENTHOUSE



UNIT A4 5 bedrooms 6 bathrooms

7,441ft² / 691m² Interior: 1,534ft² / 143m² Terrace: 8,975ft² / 834m² Total:



- · Private elevator landings
- 10-to-12-foot-plus ceilings
- Expansive bay, river and city skyline views
- 12-foot deep glass enclosed outdoor living
- · Open layouts with floor-to-ceiling glass
- · Honed stone flooring throughout
- Full slab stone finished Spa bathrooms with Dornbracht and TOTO fixtures
- · Walk-in rain showers and free-floating bathtubs

- Dressing rooms with European finishes
- European kitchen cabinetry with stone countertops
- · Top-of-the-line Miele and Gaggenau appliances
- Vertically vented exhausts
- · Pre-wired for smart technology, designer illumination and A/V
- · Custom heavy gauge doors and hardware
- · Designated Art Wall with task lighting
- · Multi-zone climate control integrated with smart-home technology

